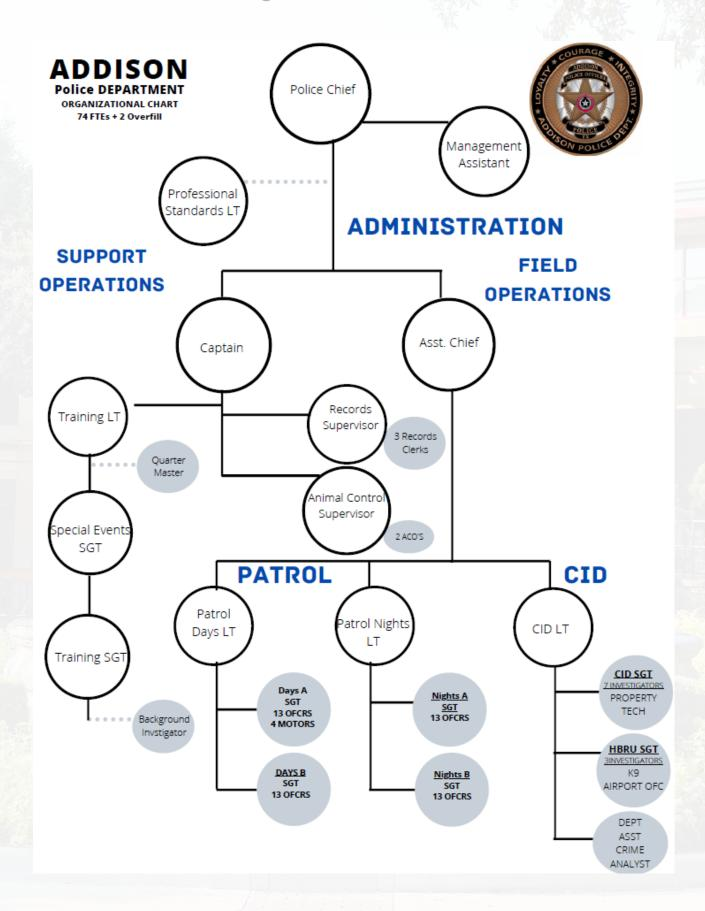


## Table of Contents

<ul> <li>Organization Chart</li> <li>Patrol Division</li> <li>Criminal Investigations Division</li> <li>Animal Control Division</li> <li>Support Personnel</li> </ul>	4 5 6
Statistical Review	
<ul> <li>NIBRS Introduction</li> <li>Crimes Against Persons</li> <li>Crimes Against Property</li> <li>Crimes Against Society</li> <li>All Other Offenses</li> </ul>	9 11 13
Special Projects	
<ul> <li>APRO: Online Reporting</li> <li>Police Training Review</li> <li>Regional Partnerships</li> <li>Community Outreach</li> <li>Department Achievements</li> </ul>	16 17 19
<u>Appendix</u>	
NIBRS vs UCR Formatting     2022 vs 2023 Crime Rate	24 25

## Police Staffing

### Organization Chart



### Patrol Division

Arrests: 1,026

Citations: 6,457

Warnings: 7,501

Officers Hired: 10

Officers Resigned: 7

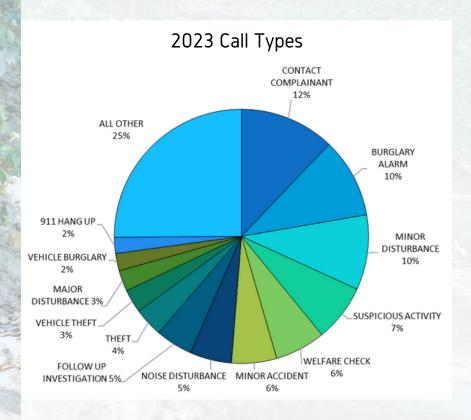
Current Staffing: 60

Maximum Staffing: 66

Traffic Stops: 9,636

Reports Written: 5,055

Calls Answered: 16,699



Officers answered over 100 call types in 2023, with the most common being a contact complainant. This is a catch-all category for general police questions, concerns about possible illegal activity, compliments and complaints, and neighborhood parking exemption requests.

Disturbances and welfare checks require careful attention and time to investigate from multiple units. These call types often take several hours as responding Officers interview witnesses, track down evidence, and search for suspects.

"All other" call types each make up less than 2% of total calls. The next most common types are stolen property recovery, major accidents, fraud, animal complaints, and traffic complaints.

While Officers spend the majority of their time answering calls for service, they are also expected to patrol the hotels, apartments, businesses, and neighborhoods in their beats.

Standards for self-initiated activity are high as officers routinely conduct traffic stops, investigate suspicious activity, patrol our parks, and check on homes under vacation watch.

In December Officers were given a tip that vehicle burglars were breaking into cars in one of our shopping center parking lots. Officers found the suspects and, after a short pursuit, were able to take them safely into custody. Thanks, Days B!



## Criminal Investigations

Cases Assigned: 4,145

Cases Cleared: 2,098

Cases Suspended: 2,047

Full Time Detectives: 8 Working Days/Year: 260 Cases Assigned/Day: 15.9

Cases Cleared/Day: 8.1

Vehicles Recovered: 91

Warrants Signed: 740

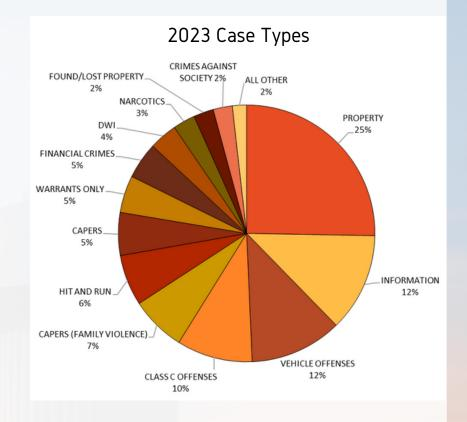
Porch Pirates Caught: 7

The Criminal Investigations Division reviews each offense and information report written. Cases are assigned to CAPERS (crimes against persons), property, or specialty detectives.

Information reports are written for a significant, non-criminal event. Many involve family or juvenile concerns where prosecution is not desired but documentation is appropriate.

Class C offenses include arrests related to traffic offenses or drug paraphernalia, simple assault, and petty theft. These arrests are processed through Municipal Court.

"All other" case types each make up less than 1% of total cases. The next most common case types include sex offenses, missing persons, CPS referrals, animal complaints, and intelligence reports.





In CID a Detective is assigned an average of 10 cases per week. Caseloads are often higher due to Detectives juggling many new and ongoing investigations, waiting for search warrant returns, and conducting internal and external analysis. Cases investigated range from lost wallets to vehicle theft rings and murder.

Detectives and assisting personnel work to find, link, and distribute intelligence. Sharing intel with other police agencies, especially on our vehicle burglaries and thefts, has helped us solve 20+ Addison offenses and many non-Addison cases.

CID personnel worked extensively throughout 2023 to identify a serial thief who stole packages, burgled a home, burgled a business, and used a resident's credit card at a nearby store. Very limited evidence was available but CID was able to link a small part of each offense (a pawned skateboard, a backpack seen on video, a pair of Crocs) back to one person. He was arrested for multiple Addison offenses. Sharing this intel also solved another agency's theft/burglary series.

## **Animal Control**

### www.addisontexas.net/police/our-adoptable-animals

2 Animal Control Officers handle all animal-related calls for the Town. Our ACOs are each on call for 1 week per month and also use an animal control company to cover remaining callouts. Animal Control's top priority is the safety of all wild and domestic animals residing in Addison.



#### **Primary Duties:**

- · Animal bite, cruelty, and neglect investigations
- · Caring for surrendered, stray, and injured animals
- Educating the public about wild and domestic animals in community meetings and on social media
- Facilitating animal adoptions and transfers

#### **Yearly Statistics:**

- Impounded animals: 284
- Adoptions/reclamations: 194
- Transfers: 35
- Trap/neuter/release (TNR): 51
- Bite investigations: 25
- Most common name: Sugar
- Most common breed: Pitbull



## Support Personnel





Addison has 9 civilian employees serving behind the scenes in vital support roles. In addition to ensuring federal, state, and local legal compliance, our personnel file cases, safeguard evidence, submit proposals for new equipment and grants, maintain and upgrade fleet vehicles, run the License Plate Recognition (LPR) program, and respond to public inquiries for reports, calls, statistics, arrests, and other records.

Personnel include 4 records staff, a quartermaster, two department assistants, a property technician, and a crime analyst. These employees often work together and with sworn personnel on projects, presentations, special events, and other miscellaneous responsibilities.

#### 2023 Highlights

- Data Driven Approaches to Crime and Traffic Safety (DDACTS) certification
- Incredible work by the Records dept:
  - 2 Records Analyst certifications
  - 1 Records Manager certification
  - 369 Open Records requests completed
  - 2,424 total requests fulfilled
- 2,075 items processed out of Property
- Drug Terminator acquired for disposition



## Statistical Review

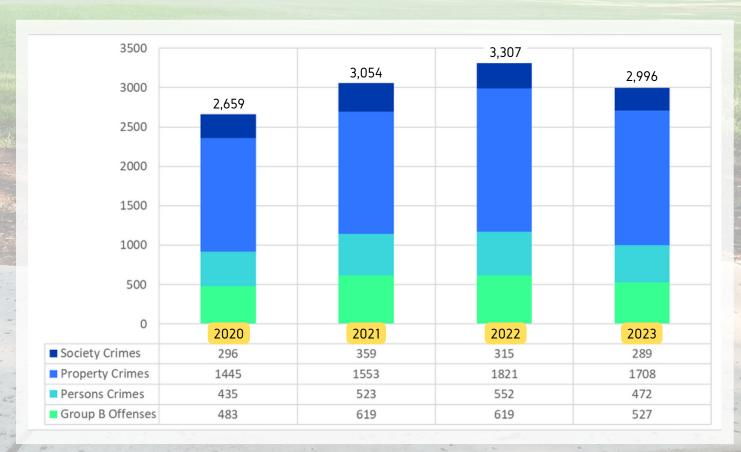
### National Incident Based Reporting System (NIBRS)

Addison's Crime Statistic Reporting Format:

As crime types and patterns have evolved over the decades, departments have sought to improve on data collection and capture more information about crime. The <u>National Incident Based Reporting System (NIBRS)</u> format is the current national standard for crime statistic reporting. The FBI mandated all agencies switch to the NIBRS format by 2020. Addison reached this goal in 2019 and has been using NIBRS data for more robust data analysis.

NIBRS includes 52 Part A major crimes and 11 Part B minor crimes. This allows for a much greater level of detail as compared to the previous system, <u>Uniform Crime Reporting (UCR)</u>. NIBRS-style formatting counts all lesser-included offenses that took place in the same criminal incident. It also includes both newly created offense types and other offense types that were previously excluded. See appendix for more information about NIBRS and UCR data.

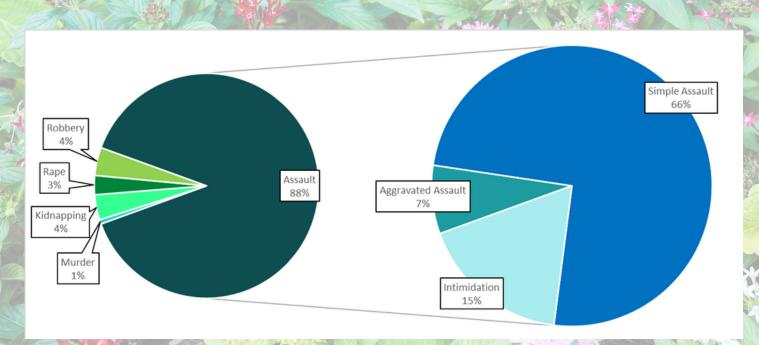
#### Total NIBRS Part 1 Offenses:



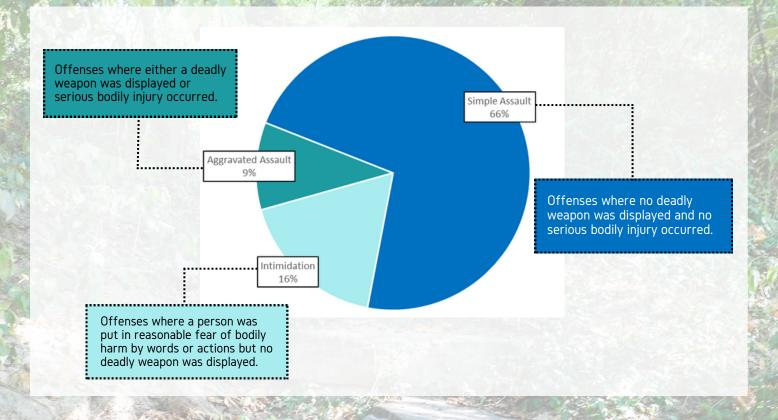
### Crimes Against Persons

NIBRS Group	NIBRS Code Name	OFFENSES	CLEARED	CLEARED
	Murder & Nonnegligent Homicide	3	3	100.0%
Murder	Negligent Manslaughter	0	0	
	Justifiable Homicide	0	0	
Kidnapping	Kidnapping/Abduction	17	13	76.5%
	Rape	9	6	66.7%
	Sodomy	1	2	200.0%
Rape	Sexual Assault with an Object	0	0	
Kape	Fondling	3	3	100.0%
	Incest	0	0	
	Statutory Rape	0	0	
Robbery	Robbery	19	9	47.4%
	Aggravated Assault	33	19	57.6%
Assault	Simple Assault	313	248	79.2%
	Intimidation	73	39	53.4%
Trafficking	Commercial Sex Acts	1	0	0.0%
	Involuntary Servitude	0	0	
TOTAL		472	342	72.5%

89% of Crimes Against Persons offenses reported in 2023 were assaults. The "assault" category contains these three offense levels: aggravated, simple, and intimidation. "Intimidation" includes assaults by threat, terroristic threats, and similar acts. "Kidnapping" includes unlawful restraint. See next page for details.



### Crimes Against Persons



In Addison over half of our assaults are committed by a family member, dating partner, or household member. The vast majority of assault suspects are either fully known or partially known to the victim. Only 10-15% of assaults are committed by total strangers each year.

When an outcry of family violence is made, our first priority is the victim's safety. Officers ensure this by removing the suspect from the scene and helping the victim find a safe space to stay. They also can call a family member to come provide support, help with childcare, or arrange travel for the victim. Officers can also apply for an emergency protective order through the Dallas County District Attorney's Office to prevent the suspect from returning to the residence, harassing the victim, or interfering with childcare.

During ongoing incidents where the one of the parties has already left, officers check the surrounding area and attempt to locate the suspect using available digital resources. There is a cooperative effort in Addison between multiple patrol shifts, detectives, and support personnel to prevent future events of family violence as bulletins, suspect information, and intelligence are shared.

In 2023 Addison PD redesigned its family violence booklet to include additional resources for potential victims. This handout details information about topics including pressing charges, protective orders, financial compensation, family violence shelters, counseling resources, legal aid contacts, and community outreach groups. This is shared with all potential victims of family, household, and dating violence.

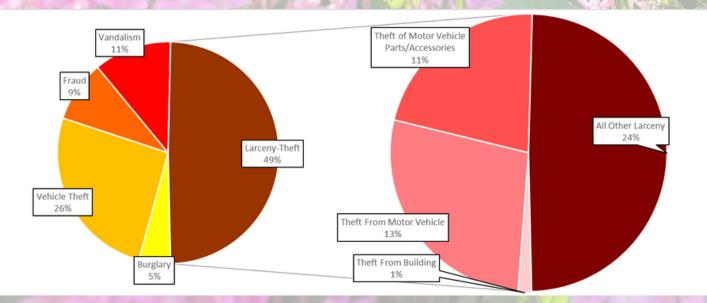
Addison also participates in the Victim's Compensation Fund, which helps families be made whole after a violent crime. This program can help reimburse childcare, relocation, and damaged property. If you or someone you know may be eligible, please visit our website for more information:

https://addisontexas.net/police/victim-assistance-program

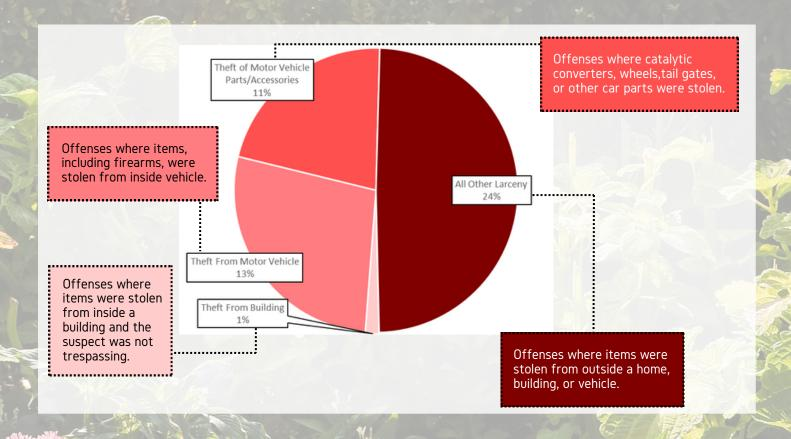
### Crimes Against Property

NIBRS Group	NIBRS Code Name	OFFENSES	CLEARED	CLEARE
Arson	Arson	1	1	100.0%
Burglary	Burglary/Breaking & Entering	78	15	19.2%
Vehicle Theft	Motor Vehicle Theft	436	92	21.1%
	Counterfeiting/Forgery	28	12	42.9%
	False Pretenses/Swindle/Confidence Game	33	21	63.6%
	Credit Card/Automated Teller Machine Fraud	31	14	45.2%
Fraud	Impersonation	4	2	50.0%
	Welfare Fraud	0	0	
	Wire Fraud	0	0	
	Identity Theft	55	22	40.0%
Vandalism	Destruction/Damage/Vandalism of Property	192	36	18.8%
	Pocket-picking	5	0	0.0%
	Purse-snatching	1	0	0.0%
	Shoplifting	10	3	30.0%
	Theft From Building	13	3	23.1%
Laurany That	Theft from Coin Operated Machine	0	0	
Larceny-Theft	Theft From Motor Vehicle	230	15	6.5%
	Theft of Motor Vehicle Parts/Accessories	180	2	1.1%
	Embezzlement	0	0	
	Stolen Property Offenses	0	0	
	All Other Larceny	410	131	32.0%
Cybercrime	Hacking/Computer Invasion	1	0	0.0%
Coercion	Extortion/Blackmail	0	0	
Coercion	Bribery	0	0	
TOTAL		1708	369	21.6%

50% of Crimes Against Property offenses reported in 2023 were simple thefts. The "theft" category contains 9 specific offense types and an "all other larceny" catch-all category. Property crimes historically have the lowest clearance rates due to lack of available suspect information. See next page for details.



### Crimes Against Property



In 2023 Addison saw a 70% increase in vehicle thefts. The rest of the DFW region also saw notable growth but Addison's was larger than most. This disparity appears to be due to our large number of upscale restaurants, bars, and shopping centers next to highways combined with our small city size.

In response to this increase, Addison PD added an additional vehicle theft detective, obtained new investigative software, joined several multi-agency investigations, and increased patrols in the most affected areas. Officers and Detectives patrol hotspots in both marked and unmarked vehicles. Crime data is analyzed weekly for date/time/location trends then Officers adjust their directed patrol strategies. Several suspects have been identified and arrested due to this increased law enforcement presence. From November through December Officers volunteered to work off-duty on a specialized patrol targeting our three most active vehicle theft hotspots. Their efforts resulted in a 50% reduction in thefts during that timeframe. Personnel continues to monitor these areas to deter repeat offenders.

The majority of our 2023 vehicle thefts were new, American-manufactured sports cars, trucks, and SUVs parked in our shopping centers immediately next to Dallas North Tollway. These high value vehicles are vulnerable to several different attacks including Electronic Control Module (ECM) switches, vehicle key reprogramming using stolen locksmith tools, and unlock signal repeating using handheld electronics. Regardless of skill level, thieves using these methods only need 60 seconds to steal a car and escape on the Tollway. These factors have led to several organized criminal groups operating in the area.

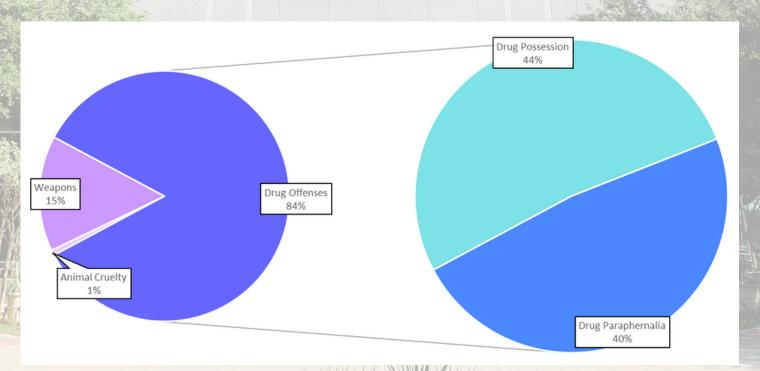
Addison also experienced nationwide trends like "The Kia Boyz" method made famous by TikTok. Thieves posted videos using a USB to start certain 2015-2020 Kia or Hyundai models, which led Kia to send out a large-scale recall. While our multi-agency investigations have helped place several prolific offenders in jail, the ease in exploiting this design flaw means that this trend is continuing to impact our residents. We recommend a clearly visible ignition lock and/or an aftermarket immobilizer in all vehicles.

### Crimes Against Society

NIBRS Group	NIBRS Code Name	OFFENSES	CLEARED	CLEARED
	Prostitution	1	0	0%
Obscenity	Assisting or Promoting Prostitution	0	0	
Obscenity	Purchasing Prostitution	0	0	
	Pornography/Obscene Material	0	0	
Animal Cruelty	Animal Cruelty	2	0	0%
Weapons	Weapon Law Violations	43	37	86%
Narcotics	Drug/Narcotic Violations	126	122	97%
Narcotics	Drug Equipment Violations	117	111	95%
	Betting/Wagering	0	0	
Gambling &	Operation/Promoting/Assisting Gambling	0	0	
Tampering	Gambling Equipment Violation	0	0	
	Sports Tampering	0	0	
TOTAL		289	270	93.4%

84% of the Crimes Against Society offenses reported in 2023 were drug or narcotics related. The chart on the right breaks down the "narcotics" category into the 2 types:

- Drugs/narcotics violations drug possession, manufacturing, and sales
- Drug equipment violations drug paraphernalia

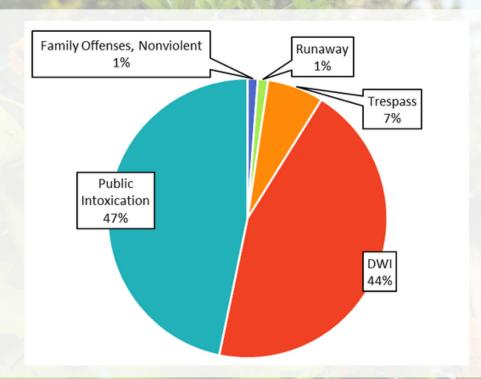


### All Other Offenses

NIBRS Group	NIBRS Code Name	OFFENSES	CLEARED	CLEARED
Family	Family Offenses, Nonviolent	4	4	100%
Faiiiiy	Runaway	4	3	75%
Other Theft	Bad Checks	0	0	
	Curfew/Loitering/Vagrancy Violations	0	0	
Public	Trespass of Real Property	22	18	82%
Conduct	Peeping Tom	0	0	
	Disorderly Conduct	1	2	200%
	Driving Under the Influence	150	150	100%
Alcohol	Drunkenness	158	158	100%
	Liquor Law Violations	3	3	100%
All Other	All Other Offenses	185	155	84%
TOTAL		527	493	93.5%

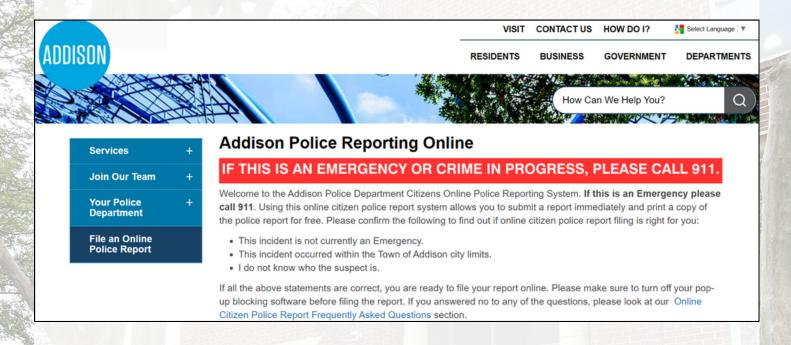
The total number of offenses in each NIBRS code name are represented in the pie chart below. The NIBRS code names with the largest number of reported incidents are drunkenness (public intoxication), driving under the influence (DWI), and trespass of real property (trespass).

In 2024 the FBI will no longer include Texas's public intoxication offenses into these counts.



## APRO: Online Reporting

### www.addisontexas.net/APRO



In 2023 Addison PD and COPLOGIC partnered together to create APRO: Addison Police Reporting Online. APRO offers the public a way to self-report theft, fraud, and similar property crimes without having to wait for an Officer to respond. A copy of the report is immediately emailed to the reporting party for their records and any available leads are fully investigated by the Criminal Investigations Division.

#### Estimated Time and Cost Savings 10/12/23 - 2/12/24

<u>Total Reports</u>	Officer Hours Per Report	Officer Cost Per Report*	Total Hours Saved	<u>Total Savings</u>
210	1.50	\$55.00	315.00	\$11,550
		* Lowest Officer salary used for estimate	Maria -	

#### **Most Common Reports:**


Burglary of Motor Vehicle31	Identity Theft20
Credit/Debit Card Abuse 7	Lost Property 13
Criminal Mischief 17	Theft of Catalytic Converter 1
Hit and Run Collision33	Theft of Certain Metals 1
Forgery 7	Theft of Mail 19
Graffiti 1	Theft of Property46
Harassment10	Theft of Service 4

## Training Review

2023



Addison Police Officers meet or exceed all national and state training requirements. Each quarter Officers attend at least one day of group training to practice new defensive tactics, improve firearms skills, learn about legal updates and best practices, and be introduced to new resources and technology.



Quarter 1:	Quarter 2:	Quarter 3:	Quarter 4:
Defensive tactics: Ground defense, escape techniques, lethal and	Blue to Gold Courtroom Demeanor: Procedure and protocol, rules of	Reality Based Training: Building clearing, school shooter response, lethal	Legal Updates: 2023 Texas Legislative Session, new case law
non-lethal force	testimony, appropriate demeanor	force scenarios	CPR recertification
Firearms training: Flashlight techniques,	Real World De-Escalation	Advanced defensive tactics	Introductory rifle class
follow through, low light training	Taser recertification	Basic machine gun, SWAT	Rife in-service

## Regional Partnerships

### NorTex SWAT



Our Metrocrest Quad Cities (Addison, Carrolton, Farmers Branch, and Coppell) have strong mutual aid cooperation programs. Each police and fire department is authorized to respond to other departments' calls for service while they handle emergencies or heavy call loads.

In 2012 Metrocrest agencies strengthened their relationships further by forming the North Texas Metro Special Weapons and Tactics (SWAT) Unit. Law enforcement partners include the Mobile Field Force (MFF) and Crisis Negotiations Team.

NorTex SWAT is led by a unified command of four chiefs, one tactical operations chief, two commanders, two team leaders, and two assistant team leaders. 30 specially trained members conduct special operations including high risk warrant service, barricaded persons, crisis response, and public safety concerns.

Operators specialize in fields such as explosives, breaching, sniping, robot operation, and drone piloting. They train together for over 200 hours per year.

In 2023 NorTex SWAT completed 10 high risk search/arrest warrant operations and responded to 8 emergency callouts.



## Regional Partnerships

### Community Outreach and Resources









The number of Americans experiencing homeless rose 11% in 2023. To help, Addison works with multiple community nonprofit organizations that offer crisis hotlines, temporary or long-term shelters, food banks, recovery programs, job training, senior services, counseling, and affordable housing resources.

#### Our Latest Community Education Event

The Town of Addison held a Citizens Education Seminar on Homelessness on 11/6/23 at the Addison Conference Center. Community meetings are open to the public and are posted on the Town'of Addison's Facebook page.

#### www.facebook.com/townofaddison

In this meeting, Metrocrest Services Director Melanie Meijering presented a comprehensive overview of the complexities of homelessness and Metrocrest's role.

www.metrocrestservices.org



#### Metrocrest Services

Addison's long-time partner is located at 1145 N. Josey Ln, Carrollton. Metrocrest offers rent assistance, food pantry services, life skills training, employment coaching, and community outreach and education.

www.metrocrestservices.org

#### Our Calling

Our Calling's outreach team is headquartered at 17702 S. Cesar Chavez Blvd, Dallas. They respond to people in crisis and connect them with shelter, showers, meals, and other support services.

www.ourcalling.org

#### North Texas Food Bank

NTFB has been serving the DFW area for over 40 years with mobile food distribution and dozens of local food banks. Addison's closest NTFB food pantry is Jewish Family Services at 5402 Arapaho Rd, Dallas.

www.ntfb.org

Homeless Crisis Helpline: 1-888-411-6802

## Community Outreach

### 2023 Events, Meetings, and Trainings

Addison Police Officers, civilians, and Town staff work together through our Special Events Sergeant to create and/or attend community events. The team's goal is to meet our residents and share education and resources. In 2024 the team aims to share more call and report data on the Town's website and social media.



Quarter 2:	Quarter 3:	<u>Quarter 4:</u>
4/1: Easter Egg-	8/3: Civilan response to	10/3: National Night Out
Stravaganza	active shooter seminar	
		10/28: National Prescription
5/13: Touch-A-Truck	8/30: Tierra Encantada	Drug Take Back Day
	school visit	
5/18: George Bush		10/28: Trunk-Or-Treat
Elementary career day	9/20: Police department	
	guided tour	11/7: Animal Control
6/14: Mail theft and		community meeting and
identity theft presentation		education event
	4/1: Easter Egg- Stravaganza  5/13: Touch-A-Truck  5/18: George Bush Elementary career day  6/14: Mail theft and	4/1: Easter Egg- Stravaganza  8/3: Civilan response to active shooter seminar  5/13: Touch-A-Truck  8/30: Tierra Encantada school visit  5/18: George Bush Elementary career day  9/20: Police department guided tour  6/14: Mail theft and



## Community Outreach

### Websites, Social Media, Hotlines, And Resources

#### Town of Addison:

Website: www.addisontx.net

Facebook: www.facebook.com/townofaddison

Tow Yard & Vehicle Impound: gwstexas.com/home

Metrocrest Quad Cities Dispatch: ntecc911.org

#### Addison Police Department:

Website: addisontexas.net/police

Crime Statistics & Annual Reports: addisontexas.net/police/crime-statistics

Police Department Facebook: <u>www.facebook.com/townofaddisonpolicedepartment</u>

Animal Control Facebook: www.facebook.com/townofaddisonanimalcontrol



#### Hotlines:

Adult and Child Abuse: 800-252-5400

Dallas Area Rape Crisis Center: 972-641-7273

The Family Place: 214-941-1991

Mosaic Family Services: 214-823-4434

Legal Aid of North Texas: 214-748-1234

### 2023 Achievements

### Department Awards







VISITOR ENTRANCE

#### Certificates and trainings not pictured:

- FBI Law Enforcement Executive Development Association (LEEDA) trilogy: Lieutenant Helton
- Impact munitions instructors: Sergeant Phillips, Officers-In-Charge Gallegos and Douthit
- Shield instructors: Sergeant Castaneda and Motor Team Lead Chambers
- Knife defense instructor: Sergeant Phillips
- Gracie Survival Tactics Level 2: Officer-In-Charge Gallegos


### 2023 Achievements

### Personnel Awards



Supervisor of the Year: K. Coffelt

- Investigations Sergeant
- Years of Service: 14



Officer of the Year: M. Rivera

- Days A Officer
- Years of Service: 7



Rookie of the Year: D. Allen

- Nights A Officer
- Years of Service: 3



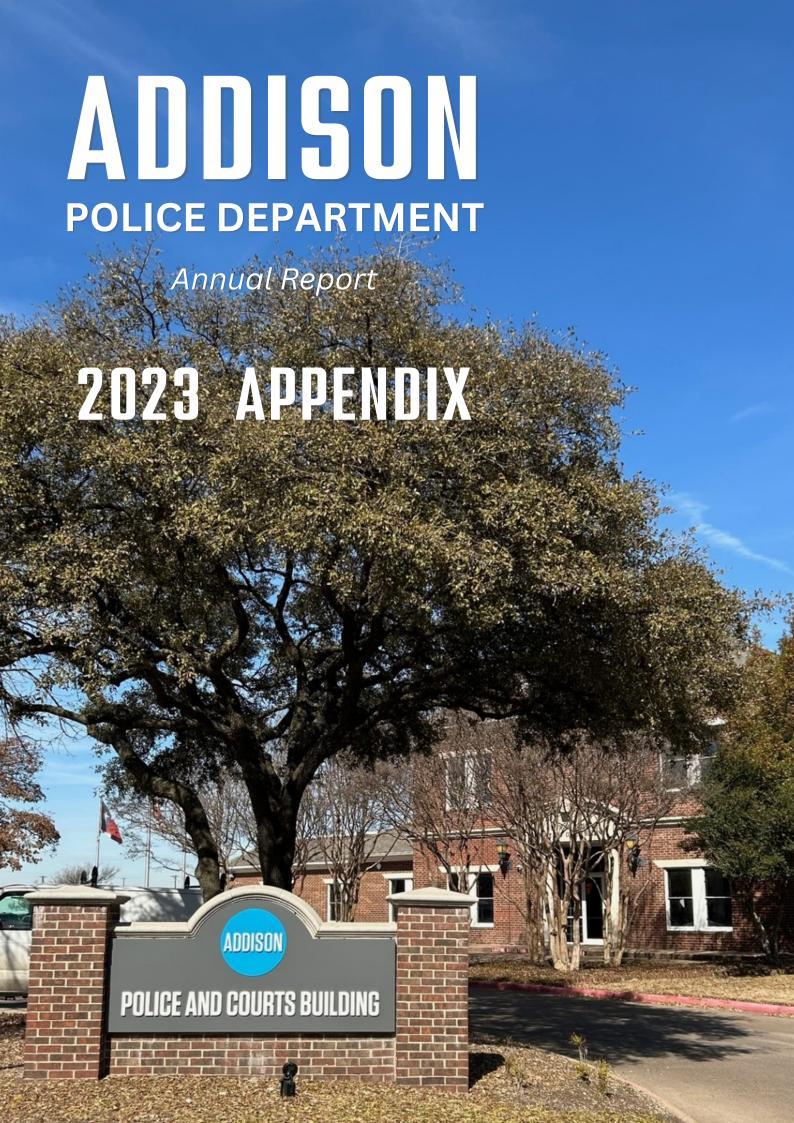
Detective of the Year: A. Murray

- Property Detective
- Years of Service: 5



<u>Civilian of the Year:</u> K. Fuentes

- Crime Analyst
- Years of Service: 8



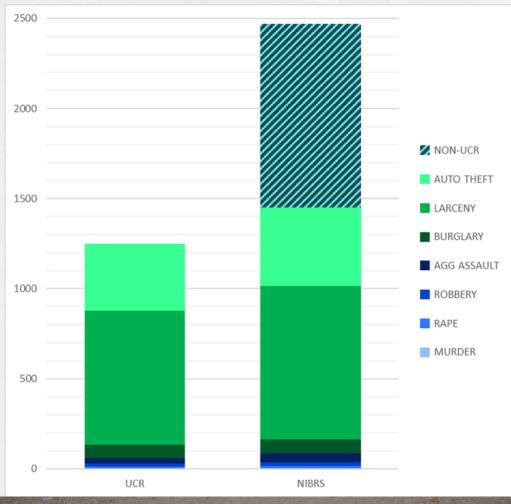
### NIBRS vs UCR Comparison

### Formatting Effects on Addison's Crime Rate:

To demonstrate the much larger number of offenses now included in NIBRS, the same 2023 offense data was also pulled in UCR format. All offenses not previously analyzed under UCR are grouped together under the label "NON-UCR" for this exercise.

The numbers of the traditional seven UCR Part 1 crimes are each slightly higher in NIBRS-style formatting, as NIBRS contains both lesser-included offenses and offense types that were previously excluded. In 2023 our major crimes reported in NIBRS Group A format ended up being 1.98 times greater than the exact same data reported in UCR Part 1 format.

#### Total UCR Part 1 Offenses:



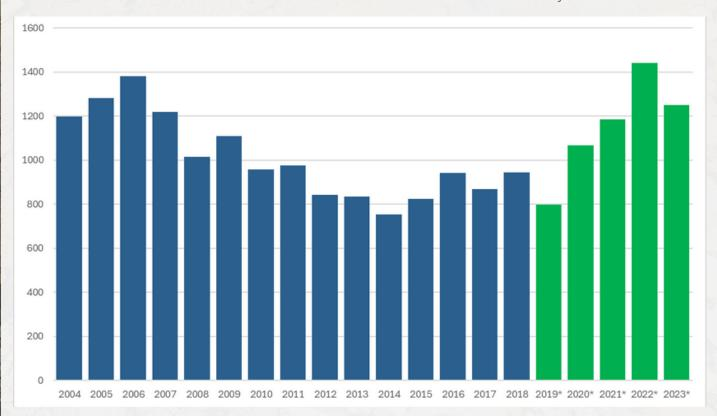
### Uniform Crime Reporting (UCR)

Long-Term Crime Rate (UCR Only):

#### Total UCR Part 1 Offenses:

	2019*	2020*	2021*	2022*	2023*
Murder	1	0	3	1	3
Rape	10	9	19	15	9
Robbery	18	20	23	12	17
Aggravated Assault	51	42	53	52	30
Burglary	90	114	124	108	75
Larceny	508	671	759	1029	745
Auto Theft	121	212	203	224	370
TOTAL	799	1068	1184	1441	1249

\* UCR data adjusted from NIBRS format



### 2022 - 2023 Crime Rate

	NIBRS Group	NIBRS Code Name	2022	2023	% CHANGE
		Murder & Nonnegligent Homicide	1	3	200.0%
	Murder	Negligent Manslaughter	0	0	
		Justifiable Homicide	0	0	
	Kidnapping	Kidnapping/Abduction	12	17	41.7%
		Rape	15	9	-40.0%
		Sodomy	1	1	0.0%
	Rape	Sexual Assault with an Object	0	0	
Crimes		Fondling	4	3	-25.0%
Against		Incest	0	0	
Persons		Statutory Rape	0	0	
	Robbery	Robbery	15	19	26.7%
	Assault	Aggravated Assault	52	33	-36.5%
		Simple Assault	363	313	-13.8%
		Intimidation	89	73	-18.0%
	Trafficking	Commercial Sex Acts	0	1	
	Traincking	Involuntary Servitude	0	0	
	TOTAL		552	472	-14.5%

	NIBRS Group	NIBRS Code Name	2022	2023	% CHANGE
Crimes	Arson	Arson	2	1	-50.0%
	Burglary	Burglary/Breaking & Entering	109	78	-28.4%
	Vehicle Theft	Motor Vehicle Theft	256	436	70.3%
	Fraud	Counterfeiting/Forgery	30	28	-6.7%
		False Pretenses/Swindle/Confidence Game	37	33	-10.8%
		Credit Card/Automated Teller Machine Fraud	23	31	34.8%
		Impersonation	2	4	100.0%
		Welfare Fraud	0	0	
		Wire Fraud	0	0	
		Identity Theft	62	55	-11.3%
	Vandalism	Destruction/Damage/Vandalism of Property	175	192	9.7%
Against	Larceny-Theft	Pocket-picking	0	5	
Property		Purse-snatching	0	1	
Property		Shoplifting	1	10	900.0%
		Theft From Building	23	13	-43.5%
		Theft from Coin Operated Machine	1	0	-100.0%
		Theft From Motor Vehicle	315	230	-27.0%
-		Theft of Motor Vehicle Parts/Accessories	283	180	-36.4%
		Embezzlement	5	0	-100.0%
		Stolen Property Offenses	0	0	
		All Other Larceny	495	410	-17.2%
	Cybercrime	Hacking/Computer Invasion	2	1	-50.0%
	Coercion	Extortion/Blackmail	0	0	
		Bribery	0	0	
	TOTAL		1821	1708	-6.2%

	NIBRS Group	NIBRS Code Name	2022	2023	% CHANGE
Crimes Against Society	Obscenity	Prostitution	0	1	
		Assisting or Promoting Prostitution	0	0	
		Purchasing Prostitution	0	0	
		Pornography/Obscene Material	3	0	-100.0%
	Weapons	Weapon Law Violations	34	43	26.5%
	Animal Cruelty	Animal Cruelty	0	2	
	Narcotics	Drug/Narcotic Violations	137	126	-8.0%
		Drug Equipment Violations	141	117	-17.0%
	Gambling /Tampering	Betting/Wagering	0	0	
		Operation/Promoting/Assisting Gambling	0	0	
		Gambling Equipment Violation	0	0	
		Sports Tampering	0	0	
	TOTAL		315	289	-8.3%

## 2022 - 2023 Crime Rate

THE RESERVE OF THE PERSON NAMED IN	THE R. P. LEWIS CO., LANSING S. LEWIS CO., L		AND DESCRIPTION OF THE PERSON NAMED IN COLUMN	Control of the latest and the latest
	NIBRS Group	2022	2023	% CHANGE
	Murder	1	3	200.0%
Crimes Against Persons	Kidnapping	12	17	41.7%
	Rape	20	13	-35.0%
	Robbery	15	19	26.7%
	Assault	504	419	-16.9%
	Trafficking	0	1	
	TOTAL	552	472	-14.5%
THE RESERVE OF THE PARTY OF THE	AND THE PERSON NAMED IN COLUMN TWO IS NOT THE PERSON NAMED IN COLUMN TWO IS	THE PERSON NAMED IN COLUMN TWO IS NOT THE OWNER.	CONTRACTOR OF THE PROPERTY OF	

In 2023, there were fewer felony crimes against persons offenses reported to Addison. Most crimes against persons were assaults and, of those, most were simple assaults. All 3 murder suspects were arrested on scene and await trial. Our personnel will continue to work with victims to ensure the best outcomes possible.

				-
	NIBRS Group	2022	2023	% CHANGE
	Arson	2	1	-50.0%
	Burglary	109	78	-28.4%
Crimes	Vehicle Theft	256	436	70.3%
	Fraud	154	151	-1.9%
Against	Vandalism	175	192	9.7%
Property	Larceny-Theft	1123	849	-24.4%
	Cybercrime	2	1	-50.0%
	Coercion	0	0	
	TOTAL	1821	1708	-6.2%

Simple thefts, thefts of service, and burglaries decreased in 2023. The majority of these offenses were committed under opportunistic, low risk circumstances such as forgotten wallets, unlocked vehicles or doors, or valuables left in plain sight. The most common targets for vehicle burglars include cars with work laptop bags, backpacks, and purses left visible in restaurant or bar parking lots.

In 2023 Addison experienced 48 commercial burglaries, 10 hotel burglaries, and 20 residential burglaries. 17 of the residential burglaries took place in our multi-family homes and 3 were in our single-family homes. All suspects in the single-family home burglaries have been identified with most suspects arrested on scene.

### 2022 - 2023 Crime Rate



NIBRS	2022	2023	% CHANGE
Group B Offenses	619	527	-14.9%
Persons Crimes	552	472	-14.5%
Property Crimes	1821	1708	-6.2%
Society Crimes	315	289	-8.3%
Total	3307	2996	-9.4%

Historic UCR data shows crime rates are a cycle that includes a 7-9 year gradual increase followed by similar 7-9 year gradual decrease. Please see below for UCR offense totals over the history of our town.

#### Addison's Total UCR Part 1 Offenses:

